## **RESEARCH ARTICLE**

# Enhancement and evaluation of a prescription audit system for direct oral anticoagulants using a check sheet

Naoto Ishikawa, Hanae Oshikiri, Shinya Takasaki<sup>\*</sup>, Masafumi Kikuchi, Taku Obara, Kazutoshi Akasaka, Masaki Matsuura, Hiroaki Yamaguchi and Nariyasu Mano

## Abstract

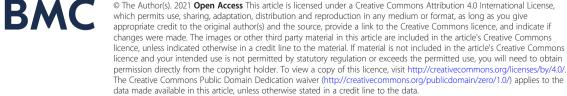
Background: Renal function and use of concomitant medications should be carefully monitored in patients subjected to treatment with direct oral anticoagulants (DOACs); the dose should be individually designed for each patient. Owing to the complex therapeutic indications and dose reduction criteria, pharmacists exercise caution when determining the optimal dose for each patient. A DOAC check sheet has been developed that is automatically printed in the dispensing room at the same time as the prescription and can be used by pharmacists to dispense DOACs promptly and correctly. The purpose of this study was to evaluate the system for dispensing DOACs using a check sheet.

Methods: The study was conducted at Tohoku University Hospital in Japan; prescriptions containing DOACs dispensed by the hospital pharmacists were evaluated. The DOAC check sheet described indications, dosage regimens, dose reduction criteria, and contraindications for each drug and included the patient's information. The check sheet was set to print automatically in the dispensing room at the same time as the prescription when an inpatient was prescribed DOACs. This check sheet was evaluated using a prescription survey and a questionnaire for pharmacists.

**Results:** The usefulness of this check sheet for the correct use of DOACs was evaluated. There were four inquiries out of 642 (0.6%) prescriptions from pharmacists to physicians regarding DOAC prescriptions, such as the dose introduced before DOAC check sheet utilization, and there were 21 out of 905 (2.3%) prescriptions when the DOAC check sheet was used it, showing a significant increase (p = 0.0089). After the introduction of this sheet, overdoses of DOACs were identified at the time of dispensing. Of the 52 pharmacists who responded to the guestionnaire, 51 (98%) stated that the check sheet was useful.

**Conclusion:** The use of the DOAC check sheet is likely to render safety to DOAC drug therapy for individual patients.


Keywords: Direct oral anticoagulant, Anticoagulant, Prescription, Pharmacist, Intervention



© The Author(s), 2021 Open Access This article is licensed under a Creative Commons Attribution 4.0 International License.

which permits use, sharing, adaptation, distribution and reproduction in any medium or format, as long as you give





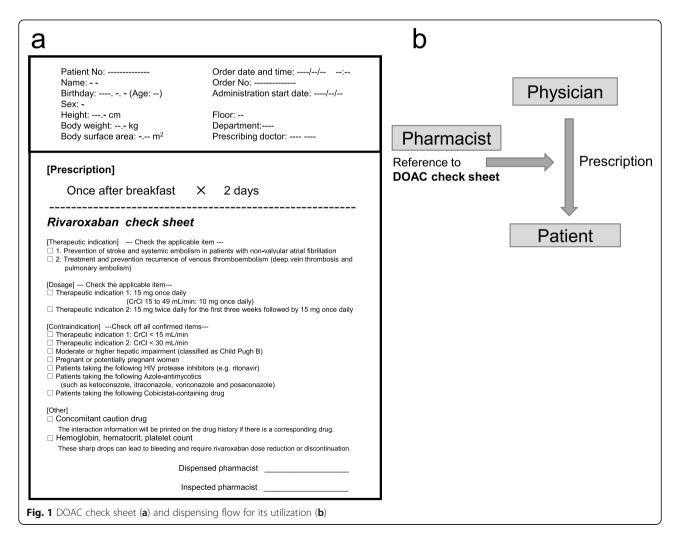
**Open Access** 

<sup>\*</sup> Correspondence: shinya\_takasaki@tohoku.ac.jp Department of Pharmaceutical Sciences, Tohoku University Hospital, 1-1 Seiryo-machi, Aoba-ku, Sendai, Miyagi, Japan

## Background

Direct oral anticoagulants (DOACs) have been used as an alternative to warfarin [1-5]. In Japan, four DOACs, dabigatran, rivaroxaban, apixaban, and edoxaban, are available [4-6]. DOACs are effective against various types of thrombosis [1-5] and are used for the prevention and treatment of stroke and systemic embolism in patients with non-valvular atrial fibrillation (NVAF). Rivaroxaban, apixaban, and edoxaban are effective in treatpreventing the recurrence ing and of venous thromboembolism (VTE), such as deep vein thrombosis (DVT) and pulmonary embolisms (PEs). Edoxaban also exerts a preventive effect on VTE in patients undergoing lower limb orthopaedic surgery (LLOS). DOACs exhibits several advantages over warfarin [5, 6]. DOACs are subjected to dose reduction according to the patient profile, but unlike warfarin, it does not require frequent blood tests, such as for the prothrombin time-international normalized ratio (PT-INR). Additionally, DOAC is less affected by food and concomitant medications, its effects appear quickly after administration, and there is less risk of intracerebral haemorrhage. Because the blood concentration of DOACs fluctuates greatly depending on renal function and concomitant medications [2–5], the risk of bleeding increases due to their high efficacy [7]. On the other hand, real-world surveys have reported that the dose of DOAC was underdose [7, 8]. Therefore, an overdose of DOAC increases the risk of adverse events, and underdose diminishes its effectiveness [7]. That is, it is very important to adjust the dose of DOAC for each patient.

Because of the complex therapeutic indication and dose reduction criteria for these four DOACs, pharmacists need to take care and time to determine the optimal dose for each patient. Therefore, a DOAC checklist was developed in our hospital. The novelty of this system is that when a physician orders a prescription containing DOAC, it is automatically printed in the dispensing room at the same time as the prescription and can be used for pharmacist dispensing in a timely manner (Fig. 1). This study aimed to investigate the usefulness of the DOAC check sheet.



### Methods

## DOAC check sheet

The DOAC check sheet describes indications, dosage regimens, dose reduction criteria, and contraindications for each drug [2-6], and patient information (age and weight) from the medical support system at this hospital, which is shown in Fig. 1a. The dispensing flow using this check sheet is shown in Fig. 1b. The check sheet was set to print automatically in the dispensing room at the same time as a DOAC was prescribed to the patient. The pharmacist considered the provision of drugs for drug therapy using the check sheet in addition to the prescription and medical information. When necessary, the pharmacist discussed with the physician and dispensed the DOAC as required.

#### Evaluation of DOAC check sheet

## Study 1: number and content of inquiries regarding DOAC prescriptions

Introduction of this check sheet spanned across a period of 3 months, from December 2016 to February 2017, and results were compared with those in the period before the introduction, from August 2016 to October 2016. The comparison items included the number of DOAC prescriptions before and after the introduction of the check sheet, the number of inquiries, and the content of inquiries. To compare the number of inquiries for each drug before and after introducing the check sheet, a chi-squared test was used; a risk rate of less than 5% was considered statistically significant. The number of DOAC overdose prescriptions for the selected patient profiles and pharmacist interventions were investigated.

## Study 2: questionnaire for pharmacists regarding DOAC check sheets

After the end of the DOAC check-sheet introduction period, a questionnaire survey was conducted with our hospital pharmacists that used the system to evaluate the convenience and effectiveness of the check sheet. The questionnaire included the following questions:

- A. Was the DOAC check sheet useful?
- B. Which content was useful?
- C. Was the DOAC check sheet necessary?
- D. What did the DOAC check sheet help you with?
- E. What type of awareness did you have with the introduction of the DOAC check sheet?

### Results

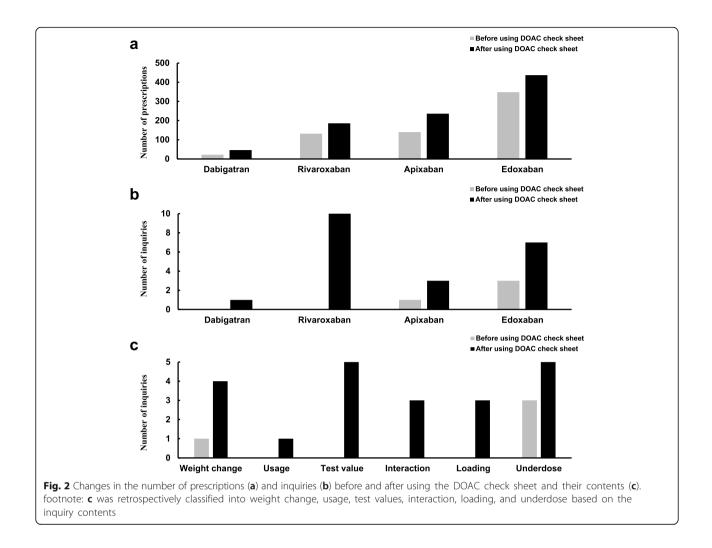
### Evaluation of DOAC check sheet

## Study 1: number and content of inquiries regarding DOAC prescriptions

The total number of DOAC prescriptions was 642 before the check sheet introduction and 905 after its use in this study. The results for each drug have been shown in Fig. 2a; the numbers of prescriptions before its use were: edoxaban, 348; apixaban, 140; rivaroxaban, 132; and dabigatran, 22; the results and after its use were: edoxaban, 437; apixaban, 236, rivaroxaban, 186, and dabigatran, 46. About half of the prescriptions were fore edoxaban: apixaban and rivaroxaban were prescribed for approximately 20 to 30% of the prescriptions, and dabigatran prescriptions were less than 10%; the prescription ratio was the same before and after the check sheet use. The number of inquiries from pharmacists to physicians regarding DOAC prescriptions was 4 out of 642 (0.6%) before using the DOAC check sheet and was 21 out of 905 (2.3%) after its use, showing a significant increase (p = 0.0089); the increase involved the prescription of all DOACs (Fig. 2b). The questionnaire focused on data acquisition based on weight change, usage, test value, drug interaction, loading, and underdose. When compared before and after the use of the DOAC check sheet, all values increased (Fig. 2c). The details of inquiries and prescription changes for each drug before and after the introduction of the DOAC check sheet are shown in Table 1. The number of DOAC prescriptions for which the dose was subjected to reduction as per the patient's profile was four before the introduction of the DOAC check sheet and 12 after the introduction. Of these, one out of four prescriptions and 12 out of 12 prescriptions were introduced at appropriate doses with the intervention of the dispensing pharmacist (incidentally, three out of four prescriptions that were overlooked before the introduction of the DOAC check sheet were intervened by the ward pharmacist and were adjusted to the appropriate dose). The introduction of the DOAC check sheet resulted in, no overdose prescriptions being dispensed.

#### Study 2: questionnaire

The questionnaire survey evaluated the utility of the DOAC check sheet among dispensing pharmacists. The response rate was 78% (52 out of 67). 51 (98%) pharmacists stated that the check sheet was useful (Table 2A), particularly, the information (in descending order) on dosage, contraindications, therapeutic indications, concomitant drug cautions, and laboratory test values (Table 2B). The need of this check sheet was assessed by 38 (73%) responders as necessary; 12 (23%) responders assessed the utility as neither necessary nor unnecessary, and 2 (4%) responders assessed it as not unnecessary (Table 2C). The usefulness of this check sheet was considered as "improving the quality of prescription inspections" by 31 (60%) responders, "standardization of prescription inspection" by 26 (50%) responders, "new pharmacist education" by 16 (31%) responders, "improving dispensing efficiency" by 7 (13%) responders, and "ward pharmacist work" by 1 (2%) responder (Table 2D).



The awareness after the introduction of the check sheet (Table 2E) was classified as "appropriate confirmation of dosage" by 43 (83%) responders, "frequency of checking drug package inserts" by 37 (71%) responders, "attention to drug interactions" by 20 (38%) responders, "understanding the purpose of prescription" by 9 (17%) responders, "no change" by 3 (6%) responders, and "other" by 1 (2%) responder.

## Discussion

The purpose of this study was to enable the proper use of DOACs by constructing a system that automatically provides the check sheet printed with test values and concomitant medications related to the drug dose criteria when DOACs are prescribed (Fig. 1). Dispensing using such a DOAC check sheet is not common; its use, can lead safer DOAC drug therapy. The novelty of the dispensing system that uses the DOAC check sheet is that patient information is automatically printed promptly during dispensing. The total number of DOAC prescriptions before and after the introduction of the check sheet was different, but the ratio of the drugs used was the same before and after the introduction, with edoxaban, apixaban, rivaroxaban, and dabigatran being used in descending order of prescription (Fig. 2a). Edoxaban dose can be easily modified to set because it is the same for NVAF and VTE, and it is the only DOAC indicated for the prevention of VTE in patients with LLOS. These are likely the reason for the high prescription rate. Dabigatran has a neutralizing effect on coagulation [9, 10], is less affected by CYP3A4 metabolism than other DOACs, and its coagulation effect can be predicted by test values such as activated partial thromboplastin time [11, 12], thereby rendering it safer for use in patients with multiple drugs; however, in this study, its prescription rate was less than 10%, possibly because it is the only indication for venous thrombosis. The number of prescription inquiries increased significantly from 4 before to 21 after the check sheet introduction (Fig. 2b), all of their contents also increased (Fig. 2c). It is presumed that this increase in the number of questions relating to all drugs was due to the dispensing pharmacists being

Table 1 Inquiry contents and prescription changes before and

	Drug	Number of inquiries	Prescription change	
			Change	No change
Before using t	he DOAC check	sheet		
Underdose	Dabigatran	0	0	0
	Rivaroxaban	0	0	0
	Apixaban	1	0	1
	Edoxaban	2	0	2
Overdose	Dabigatran	0	0	0
	Rivaroxaban	0	0	0
	Apixaban	0	0	0
	Edoxaban	1	0	1
After using the	e DOAC check s	heet		
Underdose	Dabigatran	1	0	1
	Rivaroxaban	1	0	1
	Apixaban	2	0	2
	Edoxaban	2	0	2
Overdose	Dabigatran	0	0	0
	Rivaroxaban	7	1	6
	Apixaban	1	0	1
	Edoxaban	4	2	2
Other	Dabigatran	0	0	0
	Rivaroxaban	2	1	1
	Apixaban	0	0	0
	Edoxaban	1	0	1

provided with accurate and reliable information on the dose-reduction criteria for each of the four DOAC drugs by using the check sheet. For the subsequent content inquiry, the check sheet was well organized in terms of contraindications, interactions, and test values that invited additional questions from pharmacists. The introduction of this check sheet at the time of dispensing eliminated overdosing by DOACs that has been reported to cause the occurrence of serious adverse events (Table 1). In Japan, ward pharmacists are rarely stationed on holidays and at night, this check sheet can be used to ensure appropriate dosing with DOACs at any time of

Evaluation of the DOAC check sheet using the questionnaire showed (Table 2) that, 98% of the respondents considered was useful for the purpose. Many responders believed that it helped to improve and standardize the prescription inspections, but 13% of the responders considered the efficiency of dispensing to be low, mainly because the indications for DOACs cannot be confirmed by prescription alone. It was necessary to refer to the electronic medical record to confirm the patient's

the day.

**Table 2** Questionnaire to pharmacists for evaluating the use of DOAC check sheets

Questionnaire contents to pharmacists $(n = 52)$	n (%)
A. Is the DOAC check sheet useful?	
Yes	51 (98)
No	1 (2)
B. Which content is useful?	
Therapeutic indication	24 (46)
Dosage	43 (83)
Contraindication	25 (48)
Concomitant drug caution	22 (42)
Laboratory test value	13 (25)
C. Do you need the DOAC check sheet?	
Necessary	38 (73)
Neither	12 (23)
Unnecessary	14 (4)
D. What did the DOAC check sheet help you with?	
Improvement in quality of prescription inspections	31 (60)
Standardization of prescription inspection	26 (50)
New pharmacist education	16 (31)
Improvement in dispensing efficiency	7 (13)
Ward pharmacist work	1 (2)
E. What kind of awareness did you have with the int the DOAC check sheet?	roduction of
Appropriate confirmation of dosage	43 (83)
Frequency of checking drug package inserts	37 (71)
Attention to drug interactions	20 (38)
Understanding the purpose of prescription	9 (17)
No change	3 (6)
Other	1 (2)

indication; thus, it was difficult to improve the dispensing efficiency with the utilization of this sheet alone. In the future, it will be necessary to develop a system that would confirm the patient's indications using the prescription at the time of dispensing.

This study has the following limitations: the study period was short and the study was conducted at a single facility. In the future, a similar system should be constructed at multiple facilities and should be subjected to evaluation over a longer period. In Japan, the number of facilities that print clinical test values on prescriptions has increased recently; however, the utility of these data depends on the extent of pharmacists' knowledge and experience. By using a check sheet that describes not only the test values but also the information necessary for dose evaluation like the system presented here, the quality of all examinations is improved regardless of the individual pharmacist's skills. We expect that such The DOAC check sheet was prepared and the system

was constructed to print it at the same time as the pre-

scription to assist in the correct use of DOACs. Its use

resulted in an increased number of appropriate drug-

and indication-related inquiries by pharmacists during

dispensing and helped to prevent events of DOAC over-

dosing. The usefulness of this system was also confirmed

through responses to a questionnaire by pharmacists

who used it. Therefore, this system can contribute to the

safety of drug therapy for individual patients treated with

CYP: Cytochrome P450; DOAC: Direct oral anticoagulant; DVT: Deep vein

orthopaedic surgery; NVAF: Non-valvular atrial fibrillation; PE: Pulmonary

We thank the patients involved in the study and the Tohoku University

system development, data collection, and analyses, and prepared the

All authors were involved in the study design. NI conducted the check sheet

manuscript. HO developed the system and collected the data. ST conducted

the system development, data analyses, and revised the manuscript. MK, KA, and HY gave useful advice for the system development. TO analyzed the

data. MM developed the check-sheet system. NM revised the manuscript and supervised the study. The authors read and approved the final

This research was supported by JSPS KAKENHI Grant Number 16H00566

thrombosis; GIH: Gastrointestinal haemorrhage; LLOS: Lower limb

embolism; PT-INR: Prothrombin time-international normalized ratio;

improved systems will be used to other drugs and will contribute to safe and effective drug therapies. randomised trials. Lancet. 2014;383(9921):955–62. https://doi.org/10.1016/

- Weber J, Olyaei A, Shatzel J. The efficacy and safety of direct oral anticoagulants in patients with chronic renal insufficiency: a review of the literature. Eur J Haematol. 2019;102(4):312–8. https://doi.org/10.1111/ejh.13208.
  - Perlman A, Horwitz E, Hirsh-Raccah B, Aldouby-Bier G, Fisher Negev T, Hochberg-Klein S, et al. Clinical pharmacist led hospital-wide direct oral anticoagulant stewardship program. Health Policy Res. 2019;8:1–9.
  - Ueda A, Toki S, Kitayama C, Akazawa M. Reduction in the doses of direct oral anticoagulants and risk of ischemic stroke events: a hospital survey. Biol Pharm Bull. 2020;43(7):1135–40. https://doi.org/10.1248/bpb.b19-00798.
  - Miyazaki M, Matsuo K, Uchiyama M, Nakamura Y, Sakamoto Y, Misaki M, et al. Inappropriate direct oral anticoagulant dosing in atrial fibrillation patients is associated with prescriptions for outpatients rather than inpatients: a single-center retrospective cohort study. J pharm heal care Sci. J Pharm Health Care Sci. 2020;6:1–11.
  - Kurogi R, Nishimura K, Nakai M, Kada A, Kamitani S, Nakagawara J, et al. Comparing intracerebral hemorrhages associated with direct oral anticoagulants or warfarin. Neurology. 2018;90(13):e1143–9. https://doi.org/1 0.1212/WNL.00000000005207.
  - Yao X, Shah ND, Sangaralingham LR, Gersh BJ, Noseworthy PA. Non–vitamin K antagonist oral anticoagulant dosing in patients with atrial fibrillation and renal dysfunction. J Am Coll Cardiol. 2017;69(23):2779–90. https://doi.org/1 0.1016/j.jacc.2017.03.600.
  - Barra ME, Fanikos J, Connors JM, Sylvester KW, Piazza G, Goldhaber SZ. Evaluation of dose-reduced direct oral anticoagulant therapy. Am J Med. 2016;129(11):1198–204. https://doi.org/10.1016/j.amjmed.2016.05.041.
  - Reilly PA, van Ryn J, Grottke O, Glund S, Stangier J. Idarucizumab, a specific reversal agent for dabigatran: mode of action, pharmacokinetics and pharmacodynamics, and safety and efficacy in phase 1 subjects. Am J Emerg Med. 2016;34(11S):26–32. https://doi.org/10.1016/j.ajem.2016.09.050.
  - Haastrup SB, Hellfritzsch M, Nybo M, Hvas AM, Grove EL. Real-world experience with reversal of dabigatran by idarucizumab. Thromb Res. 2020; 197:179–84.
  - Comin J, Kallmes DF. Dabigatran (Pradaxa). AJNR Am J Neuroradiol. 2012; 33(3):426–8. https://doi.org/10.3174/ajnr.A3000.
  - Xu X, Liang Q. Dabigatran monitoring was influenced by thrombin time reagent with different thrombin concentrations. Clin Appl Thromb Hemost. 2019;25:107602961986713. https://doi.org/10.1177/1076029619867137.

### Publisher's Note

Springer Nature remains neutral with regard to jurisdictional claims in published maps and institutional affiliations.

### Availability of data and materials

All data generated or analyzed during the study are included in this published article.

## Declarations

(Naoto Ishikawa).

Conclusion

DOACs.

Abbreviations

VTE: Venous thromboembolism

Acknowledgements

Authors' contributions

Hospital staff.

manuscript.

Funding

#### Ethics approval and consent to participate

This study was approved by the Ethics Committee of Tohoku University Graduate School of Medicine (No. 2015–1-804). The patient consent was obtained by posting the explanation of the study on the website of the Tohoku University School of Medicine Ethics Committee.

#### **Consent for publication**

Not applicable.

#### **Competing interests**

The authors declare no relevant conflicts of interest or financial relationships.

#### Received: 13 January 2021 Accepted: 8 April 2021 Published online: 01 June 2021

#### References

 Ruff CT, Giugliano RP, Braunwald E, Hoffman EB, Deenadayalu N, Ezekowitz MD, et al. Comparison of the efficacy and safety of new oral anticoagulants with warfarin in patients with atrial fibrillation: a meta-analysis of

#### Ready to submit your research? Choose BMC and benefit from:

- fast, convenient online submission
- thorough peer review by experienced researchers in your field
- rapid publication on acceptance
- support for research data, including large and complex data types
- gold Open Access which fosters wider collaboration and increased citations
- maximum visibility for your research: over 100M website views per year

#### At BMC, research is always in progress.

Learn more biomedcentral.com/submissions

